






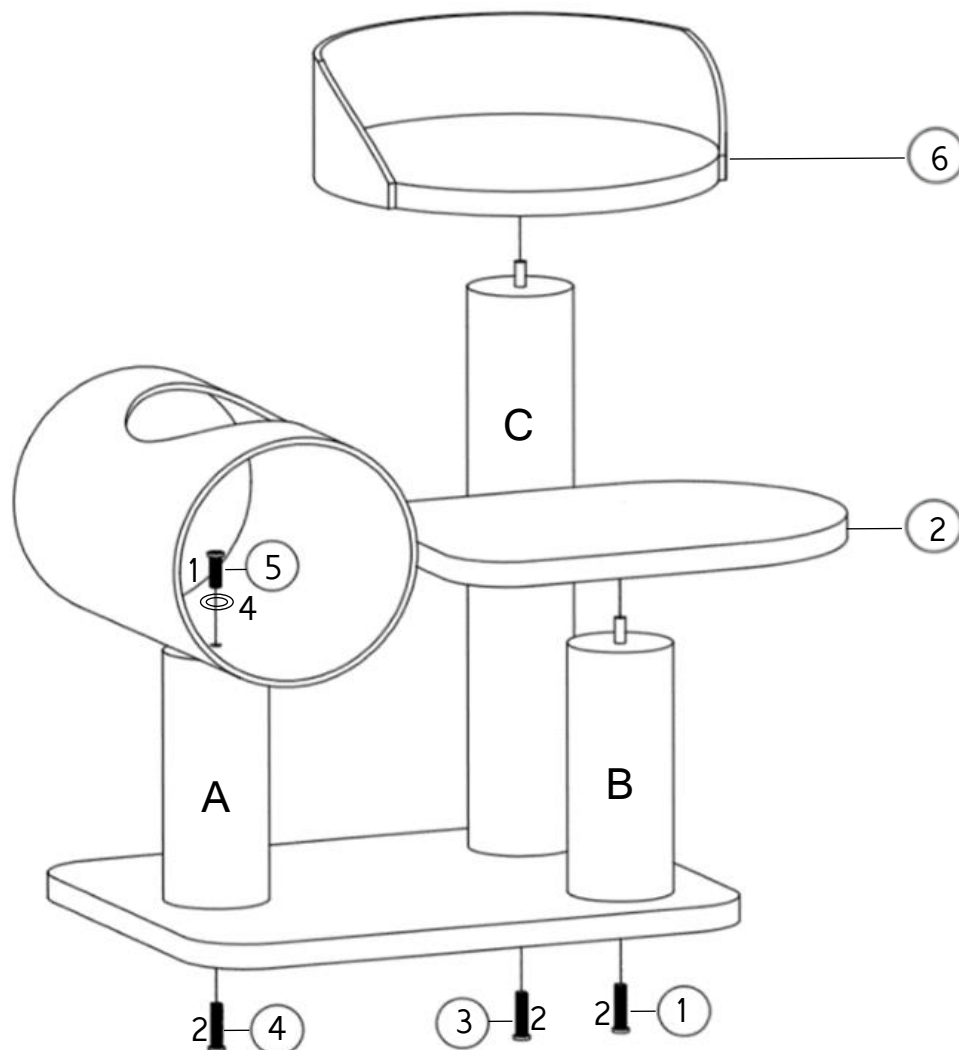


Teile/Parts List

1	2	3	4	A	B	C
						
M8*30mm 1 PC	M8*50mm 3 PCS	1 PC	∅ 24*12*1mm 1 PC	D7.5*20CM 1 PC	D7.5*20CM 1 PC	D7.5*50CM 1 PC



Bitte halten Sie die Reihenfolge der Arbeitsschritte 1,2,3,... von der Skizze ein.
 Pls follow the sequence of the workflow 1,2,3,... as you can see on the draft.